


# MAJOR MARKERS GOLF CATALOG 2023







Hong Kong | Singapore | Malaysia | Australia Email: info@centaur-asiapacific.com Website: www.centaur-asiapacific.com



## **INTRODUCTION - OUR STORY**



Major Markers was founded in 2006 in Muskegon, Michigan. Our family-owned company has deep roots in the metal casting industry that date back to the 1930's. Over the past 15 years we have evolved and expanded our products and capabilities by continuously upgrading manufacturing equipment and investing in our most valuable resource; our people. Major Markers has been built on our team's obsessive dedication to client satisfaction.

Innovative and creative ideas - combined with meticulous attention to detail - are the reason our products are featured prominently at the finest golf courses, private clubs, and residential neighborhoods around the world.

Uncompromising commitment to deliver the highest level of quality cast bronze and aluminum golf course signage is what our customers have come to expect. Our client brands are as important to us as our own, and you can be sure every project is unique. Let us help you Cast Your Vision and bring your ideas to life today!

## CONTACT INFORMATION 1-800-705-1446

Customer Service:	22
Graphics:	23 & 32
Sales:	24










# CONTENTS

	PAGE
CAST METAL TEE SIGNS	4 - 9
COURSE DIRECTIONALS	10 - 13
FACILITY WAYFINDING	14 - 15
COURSE CONDITION SIGNS	16 - 17
PRACTICE AREA MARKERS	18 - 19
IN-GROUND YARDAGE MARKERS	20 - 25
TEE MARKERS	26 - 29
ENGRAVED PLASTIC	32 - 37
CAST PLAQUES	38 - 43
<b>MOUNTING STYLES &amp; POST OPTIONS</b>	44 - 49
COLOR & FINISH OPTIONS	50 - 51

A FEW THINGS TO REMEMBER... 52

# **CAST METAL TEE SIGNS**





## **STANDARD TEE SIGNS**

Cast metal tee signs add to the golfer's experience while playing your course. Cast bronze and aluminum tee signs not only help identify each hole, but they do it with distinction like no other material can. Choose from 10 standard shapes in 7 different sizes. Don't see what you like? We can help you create something truly unique to your facility, call us today!

#### BRONZE

SIZE	SIGNATURE	CLASSIC	IMPERIAL
10" X 16"	TS - 1016 - BZ	TC - 1016 - BZ	TI - 1016 - BZ
12" X 14"	TS - 1214 - BZ	TC - 1214 - BZ	TI - 1214 - BZ
12" X 18"	TS - 1218 - BZ	TC - 1218 - BZ	TI - 1218 - BZ
14" X 20"	TS - 1420 - BZ	TC - 1420 - BZ	TI - 1420 - BZ
14" X 22"	TS - 1422 - BZ	TC - 1422 - BZ	TI - 1422 - BZ
16" X 22"	TS - 1622 - BZ	TC - 1622 - BZ	TI - 1622 - BZ
18" X 24"	TS - 1824 - BZ	TC - 1824 - BZ	TI - 1824 - BZ

## ALUMINUM

SIZE	SIGNATURE	CLASSIC	IMPERIAL
10" X 16"	TS - 1016 - AL	TC - 1016 - AL	TI - 1016 - AL
12" X 14"	TS - 1214 - AL	TC - 1214 - AL	TI - 1214 - AL
12" X 18"	TS - 1218 - AL	TC - 1218 - AL	TI - 1218 - AL
14" X 20"	TS - 1420 - AL	TC - 1420 - AL	TI - 1420 - AL
14" X 22"	TS - 1422 - AL	TC - 1422 - AL	TI - 1422 - AL
16" X 22"	TS - 1622 - AL	TC - 1622 - AL	TI - 1622 - AL
18" X 24"	TS - 1824 - AL	TC - 1824 - AL	TI - 1824 - AL

# **STANDARD TEE SIGN STYLES**

## SIGNATURE

- Course Logo
- Hole Number
- Par Number

## **IMPERIAL**

- Course Logo
- Hole Number
- Par Number
- Tee Box Yardages
- Color Dots (optional)
- Hand-painted Hole Map







## CLASSIC

- Course Logo
- Hole Number
- Par Number
- Tee Box Yardages
- Color Dots (optional)

# FULL COURSE PACKAGES - 18 TEE SIGNS, POSTS & CAPS







## **SIGNATURE SERIES**

SIZE	BRONZE	ALUMINUM
10" X 16"	PKG - TS - 1016 BZ	PKG - TS - 1016 AL
12" X 18"	PKG - TS - 1218 BZ	PKG - TS - 1218 AL
14" X 20"	PKG - TS - 1420 BZ	PKG - TS - 1420 AL


## SIZE BRONZE ALUMINUM

**CLASSIC SERIES** 

	Briteria	
12" X 18"	PKG - TC - 1218 BZ	PKG - TC - 1218 AL
14" X 20"	PKG - TC - 1420 BZ	PKG - TC -1420 AL
16" X 22"	PKG - TC - 1622 BZ	PKG - TC - 1622 AL


## **IMPERIAL SERIES**

SIZE	BRONZE	ALUMINUM
14" X 20"	PKG - TI - 1420 BZ	PKG - TI - 1420 AL
16" X 22"	PKG - TI -1622 BZ	PKG - TI - 1622 AL
18" X 24"	PKG - TI - 1824 BZ	PKG - TI - 1824 AL



#### **3" POST PACKAGE**

SQUARE	ѕмоотн	FLUTED	SQUARE	ѕмоотн	F
PRICE INCLUDED IN PACKAGE		PKG - POST - 44			
FRIGE INGEODED IN FAGRAGE		CH	ARGE TO UPGR	ADE	
8 FOOT POST LENGTH		8	FOOT POST LENG	ΤH	



FLUTED

## **MOUNTING PACKAGES**

STYLE	PRODUCT ID
DIRECT MOUNT	PKG-DM
SIDE MOUNT	PKG-SA
HANGER MOUNT	PKG-HA

NOTE: See Post Bases & Caps on pages 47-49.

# **TEE SIGN OPTIONS**

## **IMPERIAL HOLE MAPS**

Send us your hole graphics and we can recreate them in rich dimensional detail cast directly into your tee signs.

#### PKG-HM



## **SPONSOR SIGNS**

A great way to generate extra revenue or identify important donors. Sponsor signs can be mounted along side your tee signs in a variety of ways.

NOTE: See page 42 for more details.






## **CUSTOM TEE SIGNS**

Looking for something other than our standard designs? For the more particular customers seeking to complement the landscape and facility with a specific look, our graphics team can create a concept truly unique to your establishment. Call us with your ideas, we can help!

1-800-705-1446

## **SINGLE POST MOUNTED TEE SIGNS**



Shown: Aluminum sign on Aluminum post

TSSP-0512-BZ

#### Shown: Aluminum sign on Plastic post

Shown: Bronze sign on IPE post

BRONZE

TISP-0518-BZ

TISP-0918-BZ

ALUMINUM

TISP-0518-AL

TISP-0918-AL

**IMPERIAL SERIES** 

9" X 18"

## SIGNATURE SERIES

SIZE

5" X 10"

5" X 12"

BRONZE	ALUMINUM	SIZE	BRONZE	ALUMINUM	SIZE
TSSP-0510-BZ	TSSP-0510-AL	5" X 14"	TCSP-0514-BZ	TCSP-0514-AL	5" X 18"

**CLASSIC SERIES** 

5" X 18"

LSC-TSSP - PATTERN SETUP CHARGE FOR ORDERS LESS THAN 18 UNITS

TCSP-0518-BZ

TCSP-0518-AL

NOTE: Call for pricing and availability on aluminum, plastic and IPE posts

TSSP-0512-AL



#### STEEL WASTE ENCLOSURE

10 gallon heavy gauge perforated steel waste enclosure. 12" diameter, 24" height



PLASTIC WASTE ENCLOSURE

10 gallon round recycled plastic waste enclosure. *18" diameter, 20" height* 



**BALL WASHER PLUNGER REPAIR KIT** 

Includes brushes, drains and all required stainless hardware

PRODUCT ID	PRODUCT ID	PRODUCT ID
HIN-BK	GL-TC10	BW-RPR

www.majormarkers.com

## **BALL WASHER OPTIONS**



## **699 SERIES BALL WASHER**

699 series (5 pints)



## **700 SERIES BALL WASHER**

700 series (7.2 pints)



## **HEXAGON POST BASE**

Cast aluminum free standing base with 42" length aluminum post and 2.375" diameter flat cap option

PRODUCT ID	PRODUCT ID	PRODUCT ID
BW-699-RED	BW-700-RED	BW-HEXBASE
BW-699-GREEN	BW-700-GREEN	BW-POST
BW-699-BLACK	BW-700-BLACK	FN-FLAT



ALUMINUM BALL WASHER BRACKET Fits most style ball washer units.



CUSTOM COPPER BALL WASHER MEDALLION

Designed to display your course logo, hole information or sponsor and donor information.



COTTON TRI-FOLD TOWEL

Available in green or black (12 per pkg.)

PRODUCT ID	PRODUCT ID	PRODUCT ID
BW-BKT	BWM-CUS	BW-TW

1-800-705-1446



## **REFINE YOUR COURSE DIRECTION**

Compliment the landscape of your course with cast bronze and aluminum directional signage. Cast metal signage is a tasteful and elegant way to communicate course direction with your patrons. Combine your logo with one of our many shapes and sizes available. Use up to 30 characters per sign (minimum letter size of 1"). All golfers, whether a club member, or a first-time visitor, will appreciate a well-marked golf course. Identify speed, play and other important areas of your course with prominent, yet, elegant signage. Sketch the desired layout of your sign and we will promptly provide drawings for your approval.

See our Gallery for more examples, pages 30-31 and 54-55.



SIZE	BRONZE	ALUMINUM
6" X 12"	DS - 0612 - BZ	DS - 0612 - AL
8" X 10"	DS - 0810 - BZ	DS - 0810 - AL
8" X 12"	DS - 0812 - BZ	DS - 0812 - AL
9" X 12"	DS - 0912 - BZ	DS - 0912 - AL
10" X 12"	DS - 1012 - BZ	DS - 1012 - AL
10" X 14"	DS - 1014 - BZ	DS - 1014 - AL
12" X 14"	DS - 1214 - BZ	DS - 1214 - AL
12" X 16"	DS - 1216 - BZ	DS - 1216 - AL
12" X 18"	DS - 1218 - BZ	DS - 1218 - AL
12" X 20"	DS - 1220 - BZ	DS - 1220 - AL
14" X 20"	DS - 1420 - BZ	DS - 1420 - AL
14" X 22"	DS - 1422 - BZ	DS - 1422 - AL
16" X 22"	DS - 1622 - BZ	DS - 1622 - AL
18" X 24"	DS - 1824 - BZ	DS - 1824 - AL



## 12" STOP SIGN

DESCRIPTION	PRODUCT ID
BRONZE BRUSHED SATIN	SS - 1212 - BS
ALUMINUM WITH BRUSHED SATIN	SS - 1212 - AS
ALUMINUM WITH ROLLED GOLD	SS - 1212 -AG



## GOLF CARTS STOP - 10" X 16"

DESCRIPTION	PRODUCT ID
BRONZE BRUSHED SATIN	TR - CART - BS
ALUMINUM WITH BRUSHED SATIN	TR - CART - AS
ALUMINUM WITH ROLLED GOLD	TR - CART - AG



## SPEED LIMIT\* - 12" X 14"

DESCRIPTION	PRODUCT ID
BRONZE BRUSHED SATIN	SPEED - 1214 - BZ
ALUMINUM BRUSHED SATIN	SPEED - 1214 - AS
ALUMINUM WITH ROLLED GOLD	SPEED - 1214 - AG

\* Choose speed number at time of order.



## **18" STOP SIGN**

PRODUCT ID
SS - 1818 - BS
SS - 1818 - AS
SS - 1818 - AG



## **12" CART CROSSING**

DESCRIPTION	PRODUCT ID
BRONZE BRUSHED SATIN	TR - XING - BS
ALUMINUM WITH ROLLED BLACK	TR - XING - AS



## PRIVATE PROPERTY - 14" X 9" OVAL

DESCRIPTION	PRODUCT ID
BRONZE BRUSHED SATIN	PP - OVAL - BZ
ALUMINUM BRUSHED SATIN	PP - OVAL - AS
ALUMINUM WITH ROLLED GOLD	PP - OVAL - AG



## **18" YIELD SIGN**

DESCRIPTION	PRODUCT ID
BRONZE BRUSHED SATIN	YS - 18 - BS
ALUMINUM WITH ROLLED BLACK	YS - 18 - AS



## **12" PRIVATE PROPERTY - GOLF CARTS**

DESCRIPTION	PRODUCT ID
BRONZE BRUSHED SATIN	PS - 12 - BZ
ALUMINUM WITH BRUSHED SATIN	PS - 12 - AS
ALUMINUM WITH ROLLED GOLD	PS - 12 - AG



## PGA PILL LOGO - 7" X 9.5"

DESCRIPTION	PRODUCT ID
BRONZE BRUSHED SATIN	PGA - PILL - BZ
ALUMINUM BRUSHED SATIN	PGA - PILL - AS
ALUMINUM WITH ROLLED GOLD	PGA - PILL - AG



## NO SOLICITORS - 14" X 7"

DESCRIPTION	PRODUCT ID
BRONZE	NS-1407-BZ
ALUMINUM	NS-1407-AS
ALUMINUM WITH ROLLED GOLD	NS-1407-AG

# RESTROOM

## **RESTROOM - 16" X 4"**

DESCRIPTION	PRODUCT ID
BRONZE	RR-1604-BZ
ALUMINUM	RR-1604-AS
ALUMINUM WITH ROLLED GOLD	RR-1604-AG



## PRO SHOP - 15" X 4"

DESCRIPTION	PRODUCT ID
BRONZE	PRO-1504-BZ
ALUMINUM	PRO-1504-AS
ALUMINUM WITH ROLLED GOLD	PRO-1504-AG



## PRIVATE DRIVE - 18" X 12"

DESCRIPTION	PRODUCT ID
BRONZE	PD-1812-BZ
ALUMINUM	PD-1812-AS
ALUMINUM WITH ROLLED GOLD	PD-1812-AG



## DO NOT ENTER - 18" X 12"

DESCRIPTION	PRODUCT ID
BRONZE	DNE-1812-BZ
ALUMINUM	DNE-1812-AS
ALUMINUM WITH ROLLED GOLD	DNE-1812-AG



## TODAY'S CART RULES - 12" X 14"

DESCRIPTION	PRODUCT ID
BRONZE	TCR-1214-BZ
ALUMINUM	TCR-1214-AS
ALUMINUM WITH ROLLED GOLD	TCR-1214-AG



## NO PERSONAL COOLERS - 24" X 8"

DESCRIPTION	PRODUCT ID
BRONZE	NPCA-2408-BZ
ALUMINUM	NPCA-2408-AS
ALUMINUM WITH ROLLED GOLD	NPCA-2408-AG



## SLIPPERY WHEN WET - 12" X 10"

DESCRIPTION	PRODUCT ID
BRONZE	SLIP-1210-BZ
ALUMINUM	SLIP-1210-AS
ALUMINUM WITH ROLLED GOLD	SLIP-1210-AG

# STAFF ONLY

## STAFF ONLY - 13" X 4"

DESCRIPTION	PRODUCT ID
BRONZE	SO-1304-BZ
ALUMINUM	SO-1304-AS
ALUMINUM WITH ROLLED GOLD	SO-1304-AG

# LADIES LOCKER ROOM

# MEN'S LOCKER ROOM

## LOCKER ROOM - 21" X 6"

DESCRIPTION	PRODUCT ID
BRONZE	LOCK-2106-BZ
ALUMINUM	LOCK-2106-AS
ALUMINUM WITH ROLLED GOLD	LOCK-2106-AG

LADIES

GENTLEMEN

LADIES / GENTLEMEN - 13" X 4"

DESCRIPTION BRONZE PRODUCT ID

LG-1304-BZ



## MENS / LADIES ROOM - 13" X 4"

DESCRIPTION	PRODUCT ID
BRONZE	ROOM-1304-BZ
ALUMINUM	ROOM-1304-AS
ALUMINUM WITH ROLLED GOLD	ROOM-1304-AG



## COURSE CONDITION SIGNS - 12" X 4"

DESCRIPTION	PRODUCT ID
BRONZE	CC-1204-BZ
ALUMINUM	CC-1204-AS
ALUMINUM WITH ROLLED GOLD	CC-1204-AG



## LADIES - 13" X 4" MEN'S - 10" X 4"

DESCRIPTION	PRODUCT ID
BRONZE	LM-1304-BZ
ALUMINUM	LM-1304-AS
ALUMINUM WITH ROLLED GOLD	LM-1304-AG




## CART PATH ONLY THIS HOLE -13" X 7"

DESCRIPTION	PRODUCT ID
BRONZE	CPOTH-1307-BZ
ALUMINUM	CPOTH-1307-AS
ALUMINUM WITH ROLLED GOLD	CPOTH-1307-AG





# FACILITY WAYFINDING





## **REFLECTIVE TRAFFIC SIGNS**

An effective yet economical way to add signage to busy areas of your facility. We can provide any standard DOT Traffic sign with the same reflectivity requirements specified by the Federal Government. Combined with decorative poles, bases and frames, you can maintain the distinctive look your facility demands.

VISIT OUR WEBSITE FOR ALL AVAILABLE OPTIONS







**EXTRUDED ALUMINUM SIGN FRAMES** 











STOP	SQUARE	RECTANGLE	YIELD	DIAMOND
18" (SF-SS01)	24" (SF-SQ02)	12" X 6" (SF-RT01)	24" (SF-YD01)	18" (SF-DM01)
24" (SF-SS02)	30" (SF-SQ03)	12" X 18" (SF-RT02)	30" (SF-YD02)	24" (SF-DM02)
30" (SF-SS03)	36" (SF-SQ04)	18" X 24" (SF-RT03)		30" (SF-DM03)
36" (SF-SS04)		24" X 30" (SF-RT04)		36" (SF-DM04)

## **COURSE WAYFINDING OPTIONS**

#### **POST & PANEL TRAFFIC SIGNS**

Place signage in strategic positions to direct patrons when they are entering or leaving your facility. Our team can help find the best design solution and material to fit your needs and budget.



#### **CUSTOM CAST WAYFINDING**

Our wayfinding packages use complimenting designs, materials, colors and styles which communicate an aesthetic sensibility, sense of purpose, and a welcoming feeling. We take your ideas and consider both the design and application of each sign to determine proper fonts, size and design layout to maximize effectiveness. We can also incorporate logos or custom graphics that will help add brand identity to your commercial or residential development.

#### **STREET SIGNS**

Point to specific areas or identify important street names easily and effectively. Many styles and material options available.


NOTE: See our gallery in back for examples.





1-800-705-1446





## **DYNAMIC SIGNAGE**

Custom made to fit your courses message requirements. Our unique message slider system allows for quick and easy message changes to effectively communicate with your patrons.

- Pin Location
- Course Rule Signs
- Club Champions
- Driving Range
- Parking Designations

ANDOVER.	
RESERVED PARKING	
Men's Club Champion	
Jordan Voss	







SIZE	BRONZE	ALUMINUM
10" X 12"	CR - 1012 - BZ	CR - 1012 - AL
12" X 14"	CR - 1214 - BZ	CR - 1214 - AL
12" X 18"	CR - 1218 - BZ	CR - 1218 - AL
14" X 20"	CR - 1420 - BZ	CR - 1420 - AL
14" X 22"	CR - 1422 - BZ	CR - 1422 - AL
16" X 22"	CR - 1622 - BZ	CR - 1622 - AL
18" X 24"	CR - 1824 - BZ	CR - 1824 - AL

# **QUICK CHANGE MESSAGE & NUMBER OPTIONS**

Choose from our standard options below, or create your own unique message. Sliders are available in 2" height plates and a variety of lengths to fit your needs. Our slider plate system can easily be switched by sliding the appropriate message plates into anodized black extrusions that are attached to the surface of the sign face.





INDIVIDUAL NUMBERS			
BRONZE ALUMINUM			
NK-22-IN-BZ NK-22-IN-AL			
NUMBER KITS			
NUMB	ER KITS		
NUMB BRONZE	ER KITS ALUMINUM		

## 4" X 3" METAL NUMBERS

INDIVIDUAL NUMBERS		
BRONZE	ALUMINUM	
RP-43-BZ	RP-43-AL	



## BRONZE & ALUMINUM MESSAGE PLATES - 6", 8", 10", 12"

SIZE	BRONZE	ALUMINUM
6" X 2"	RP-62-BZ	RP-62-AL
8" X 2"	RP-82-BZ	RP-82-AL
10" X 2"	RP-10-BZ	RP-10-AL
12" X 2"	RP-12-BZ	RP-12-AL

#### **CUSTOM MESSAGE - LSC-RP**

8.0	10.5	90° RULE	USE 90° RULE	CART ON PATH	PATH ONLY	ROUGH ONLY
8.5	1	OPEN	CART PATH ONLY	OFF DUTY	90 DEGREE RULE	NO RESTRICTIONS
9.0	2	CLOSED	WINTER RULES	SCATTER	CART ON PATH ONLY	COURSE CLOSED
9.5	3	ON DUTY	SUMMER RULES	MATS	FAIRWAY ONLY	CHEMICALS APPLIED
10.0		LEFT	RIGHT	GRASS	WALKING ONLY	

## **ENGRAVED PLASTIC QUICK-CHANGE MESSAGE & NUMBER OPTIONS**

2" X 2"	3" X 3"	2" X (6,8,10)" MESSAGE PLATE
NK-22-IN-PL (INDIVIDUAL NUMBER)	NK-33-IN-PL (INDIVIDUAL NUMBER)	RP-62-PL
NK-22-11-PL (NUMBER KIT 0-9)	NK-33-11-PL (NUMBER KIT 0-9)	RP-82-PL
SPECIFY NUMBERS AND MESSAGES WHEN ORDERING. QUANTITY DISCOUNTS AVAILABLE, CALL FOR PRICING.		RP-102-PL





## **IN-GROUND RANGE PLAQUES**

Mow over Range Markers are a perfect way to identify targets on the practice area. Locate plaques in different locations in your practice area to let golfers know the distance to targets and flags. Choose from our standard flag options below or have one custom designed to fit your needs.





SIZE	BRONZE	ALUMINUM
12" X 14"	RM - 1214 - BZ	RM - 1214 - AL
12" X 18"	RM - 1218 - BZ	RM - 1218 - AL
14" X 20"	RM - 1420 - BZ	RM - 1420 - AL
14" X 22"	RM - 1422 - BZ	RM - 1422 - AL
16" X 22"	RM - 1622 - BZ	RM - 1622 - AL
18" X 24"	RM - 1824 - BZ	RM - 1824 - AL

# **FLAG IDENTIFICATION RANGE MARKERS**


<ul> <li>▶ 87</li> <li>▶ 117</li> <li>▶ 167</li> <li>▶ 188</li> <li>▶ 209</li> </ul>	<ul> <li>▶104</li> <li>▶113</li> <li>▶96</li> <li>▶147</li> <li>▶176</li> <li>▶208</li> <li>▶228</li> </ul>	<ul> <li>№ 195</li> <li>№ 140</li> <li>№ 120</li> <li>№ 102</li> <li>№ 91</li> </ul>	198 198 198 175 147 147 147 147	
SMALL MARKER	VERTICAL MARKER	MEDIUM MARKER	ROUND MARKER	
3, 4, 5 Flags	6 to 7 Flags	Up to 5 Flags	Up to 7 Flags	
SIZE BRONZE ALUMINUM	SIZE BRONZE ALUMINUM	SIZE BRONZE ALUMINUM	SIZE BRONZE ALUMINUM	
5" X 7" FF-3FLAG-BZ FF-3FLAG-AL	5" X 12" FF-6FLAG-BZ FF-6FLAG-AL	10" X 8" FF-1008-BZ FF-1008-AL	<b>10"</b> FF-10-BZ FF-10-AL	
5" X 9" FF-4FLAG-BZ FF-4FLAG-AL	5" X 13" FF-7FLAG-BZ FF-7FLAG-AL	12" X 10" FF-1210-BZ FF-1210-AL	<b>11"</b> FF-11-BZ FF-11-AL	
5" X 10" FF-5FLAG-BZ FF-5FLAG-AL			<b>12</b> " FF-12-BZ FF-12-AL	
			LSC-FF	

# **PUTTING GREEN HEADS & STICK OPTIONS**

Standard 3.5" diameter putting green heads are available in bronze & aluminum **(option A)**. If you are looking for a more upscale look, our Deluxe 4" diameter heads are made using a combination of our Mirror Image etching process **(option B)**. Both are available with a variety of accessories including cup bases and flag sticks, call us for all available options. Setup charges will apply for orders of less than 9 units.



1-800-705-1446



## MARK YOUR COURSE WITH SIGNAGE THAT LASTS

In-Ground Yardage markers are an essential element of play for any golf course. Properly marked courses can speed the pace of play and make for a more enjoyable golf experience. Multiple border options are available at no additional cost, please specify your preference at time of order.

\* Standard raised border option will be used if not specified



Raised threaded bosses on back of marker sent with 2.5" length 1/4-20 stainless steel studs.





## **CUSTOM NUMBER FONTS**

Our standard font is "Century Old Style" for cast In-Ground markers. If you prefer another font style for your markers, in order to match an existing marker or coincide with your brand image, we can accommodate. A one-time setup charge to produce the custom font will be added, see below. Minimum number/character size is 1" height.

#### SET-CF

NOTE: Minimum character heights may be required



## **CIRCLE**

Shown: Crimson Red / Polished Aluminum

SIZE	BRONZE	ALUMINUM
5"	MAC-05-BZ	MAC-05-AL
6"	MAC-06-BZ	MAC-06-AL
7"	MAC-07-BZ	MAC-07-AL
8"	MAC-08-BZ	MAC-08-AL
10"	MAC-10-BZ	MAC-10-AL
12"	MAC-12-BZ	MAC-12-AL



**SQUARE** 

Shown: Antique / Polished Bronze

SIZE	BRONZE	ALUMINUM
5" X 5"	MAS-55-BZ	MAS-55-AL
6" X 6"	MAS-66-BZ	MAS-66-AL
7" X 7"	MAS-77-BZ	MAS-77-AL
8" X 8"	MAS-88-BZ	MAS-88-AL
10" X 10"	MAS-10-BZ	MAS-10-AL
12" X 12"	MAS-12-BZ	MAS-12-AL



## RECTANGLE

Shown: Capri Blue / Polished Bronze

SIZE	BRONZE	ALUMINUM
5" X 3"	MAR-53-BZ	MAR-53-AL
6" X 4"	MAR-64-BZ	MAR-64-AL
7" X 5"	MAR-75-BZ	MAR-75-AL
8" X 6"	MAR-86-BZ	MAR-86-AL
9" X 7"	MAR-97-BZ	MAR-97-AL
10" X 7"	MAR-17-BZ	MAR-17-AL
10" X 8"	MAR-18-BZ	MAR-18-AL



OVAL

Shown: Gloss Black / Rolled Gold on Aluminum

SIZE	BRONZE	ALUMINUM
5" X 3"	MAO-53-BZ	MAO-53-AL
6" X 4"	MAO-64-BZ	MAO-64-AL
7" X 4"	MAO-74-BZ	MAO-74-AL
7" X 5"	MAO-75-BZ	MAO-75-AL
8" X 6"	MAO-86-BZ	MAO-86-AL
10" X 7"	MAO-17-BZ	MAO-17-AL
10" X 8"	MAO-18-BZ	MAO-18-AL







## ADD A LOGO TO YOUR MARKER

Proudly display your brands logo across the facility in cast metal markers. A cost-effective way to leave a lasting impression with your patrons. Please provide us with your artwork and we will create a rendering showing the layout of your marker. Setup charges may apply based on markers size and quantity being ordered, see below.

## LOGO SETUP CHARGES

Choose from any of the standard shape and size options on page 21. Calculate the setup charge for your marker based on total square inches and see corresponding charges listed below. There is a one-time setup charge for any unique logo, setup is waived on orders of more than 30 units.





## **CUSTOMIZED OPTIONS**

Whatever your marker needs, we can accommodate. Custom sizes, shapes, fonts, logos or mountings, we have provided a variety of helpful solutions to customers over the years. Call us with your ideas, or questions and we will be happy to assist finding a solution that works for you.





## **ROUND TEE DISTANCE**

SIZE	BRONZE	ALUMINUM
8"	TDM-08-BZ	TDM-08-AL
10"	TDM-10-BZ	TDM-10-AL
I SC-TDM		

#### **BEVELED MARKER**

High polished beveled border with rich depth available in both bronze and aluminum

SIZE	BRONZE	ALUMINUM
6"	BEV-06-BZ	BEV-06-AL
8"	BEV-08-BZ	BEV-08-AL
10"	BEV-10-BZ	BEV-10-AL
10" X 8"	BEV-108-BZ	BEV-108-AL
LSC-BEV		



## **FAIRWAY PLATES**

Cast metal mow-over fairway yardage plates are highly visible to golfers and help speed the pace of play. Choose from our standard sizes shown on page 21, or let us customize one for you.



## **RECTANGLE TEE DISTANCE**

SIZE	BRONZE	ALUMINUM
10" X 8"	TDM-1008-BZ	TDM-1008-AL
12" X 10"	TDM-1210-BZ	TDM-1210-AL

LSC-TDM



## **TEE BOX YARDAGE MARKER**

Identify tee boxes with color dots and the distance to green. Add your logo or custom text, setup charges may apply.

SIZE	BRONZE	ALUMINUM
8"	TBM-08-BZ	TBM-08-AL
10"	TBM-10-BZ	TBM-10-AL

## **CUSTOM ONE LINE OF TEXT OPTIONS**

"One-liners" are our specialty. Need to inform golfers of a hazard or specific distance on a hole? We can add one line of unique text for a small charge.

NOTE: Maximum 18 characters

SET-TX

## **CART PATH MARKERS**







Shown: Black / Polished Aluminum



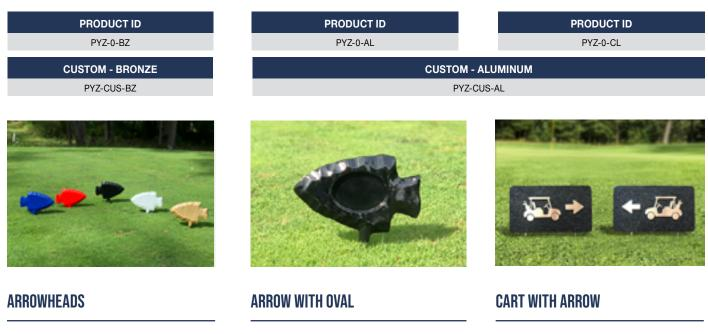
Shown: Capri Blue / Polished Aluminum

## **BRONZE PYRAMID**

ALUMINUM PYRAMID

ALUMINUM WITH COLOR

Cart Path markers come in standard yardages: 100, 150, 200, 250. Custom yardages are available for an additional charge, see below. Specify background colors from page 51 when placing order. Pyramid markers come standard with two threaded studs for mounting.



Solid cast aluminum arrow with stainless steel spike mounting. Specify color from page 51.

PRODUCT ID	
SC-AR	
POWDER	

8" x 5" cast aluminum arrow with stainless steel spike mounting. Hollow oval cast on both sides.



7" x 4" cast bronze or aluminum with stainless steel spike mounting.

ARROW	BRONZE	ALUMINUM
LEFT	MIC-L-BZ	MIC-L-AL
RIGHT	MIC-R-BZ	MIC-R-AL

## **MOBILE INFO SIGNS**







**MOBILE INFO RECTANGLE** 

\* Single Sided

#### **MOBILE INFO ARROWS**

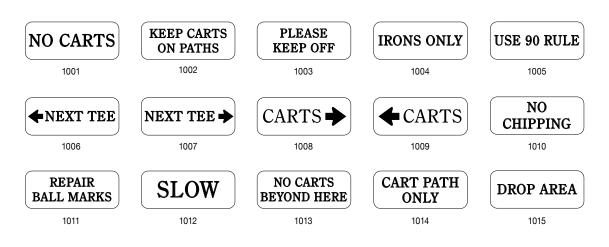
10" X 4"		
MESSAGE	BRONZE	ALUMINUM
CARTS (LEFT)	MIA-CL-BZ	MIA-CL-AL
CARTS (RIGHT)	MIA-CR-BZ	MIA-CR-AL
NEXT TEE (LEFT)	MIA-NTL-BZ	MIA-NTL-AL
NEXT TEE (RIGHT)	MIA-NTR-BZ	MIA-NTR-AL

\* Single Sided

## **MOBILE INFO BELL END**

10" X	5"	10" 2	K 5"
BRONZE	ALUMINUM	BRONZE	ALUMINUM
MIB-BELL-BZ	MIB-BELL-AL	MIR-RECT-BZ	MIR-RECT-AL
CHOOSE A NUMBER FROM THE LIST BELOW TO SELECT THE MESSAGE SHOWN ON SIGN			

#### STANDARD MESSAGES



LSC-MI - CUSTOM SETUP CHARGE

1-800-705-1446

# **GENTENNIAL TEE MARKERS** \*

**SHAPE 1** 

SHAPE 4

SIZE 6" X 4"

7" X 5"





SIZE	BRONZE	ALUMINUM
4" X 6"	TM-01-A-BZ	TM-01-A-AL
5" X 7"	TM-01-B-BZ	TM-01-B-AL

BRONZE

TM-04-A-BZ

TM-04-B-BZ

BRONZE

TM-07-A-BZ

TM-07-B-BZ

ALUMINUM

TM-04-A-AL

TM-04-B-AL


ALUMINUM

TM-07-A-AL

TM-07-B-AL



SIZE	BRONZE	ALUMINUM
6" X 4"	TM-02-A-BZ	TM-02-A-AL
7" X 5"	TM-02-B-BZ	TM-02-B-AL



SIZE	BRONZE	ALUMINUM
5"	TM-05-A-BZ	TM-05-A-AL
6"	TM-05-B-BZ	TM-05-B-AL



SIZE	BRONZE	ALUMINUM
6" X 4"	TM-08-A-BZ	TM-08-A-AL
7" X 5"	TM-08-B-BZ	TM-08-B-AL




SIZE	BRONZE	ALUMINUM
4" X 6"	TM-03-A-BZ	TM-03-A-AL
5" X 7"	TM-03-B-BZ	TM-03-B-AL

**SHAPE 3** 

**SHAPE 6** 



SIZE	BRONZE	ALUMINUM
5"	TM-06-A-BZ	TM-06-A-AL
6"	TM-06-B-BZ	TM-06-B-AL



Custom Shapes Available - Call for Pricing Setup charge will apply to all orders with less than 30 units

LSC-TM

5" X 7"

**SHAPE 7** 

SIZE

4" X 6"

\* Double Sided









## **LOLLYPOP TEE MARKER**

Mounting spikes are cast into marker for easy and durable mounting. Use our standard 5" diameter shape shown to the left, or call us for custom shape and size options.

SIZE	BRONZE	ALUMINUM	
<b>5"</b> SINGLE-SIDED	LTM-BZ	LTM-AL	
<b>5"</b> DOUBLE-SIDED	LTM-BZ	LTM-AL	

BRONZE MARKERS CAN HAVE SLIGHT BEND ADDED TO SPIKE FOR AN ADDITIONAL COST

LSC-LTM

## CAST ALUMINUM SPIKE MARKER \*

SIZE	ALUMINUM	
SHAPE 1 - 6"	TM-RD-AL	
SHAPE 2 - 7" X 5"	TM-OV1-AL	
SHAPE 3 - 5" X 7"	TM-OV2-AL	
* Double Sided	23	

LSC-CASM

## **VERTICAL WEDGE TEE MARKER**

Vertical wedge tee markers are available with both bronze and aluminum plates attached. Choose from 9 standard plastic wedge colors shown below.

SIZE	BRONZE			ALUMINUM		
3.25" X 4"	TM-PED-BZ			TM-F	PED-AL	
3.25" X 4" PLAQUE ONLY	TM-PED-BZ			TM-PED-AL		
GREEN BLACK	TAN WHITE BROWN CA		CARMEL	GRAY	AUBURN	NAVY
LSC-PED						
SETUP CHARGES WAIVED 20+ MARKERS PURCHASED						

## **CUSTOM HIGH PRESSURE LAMINATE TEE MARKER**

Using extreme heat and pressure, the final product is a permanent fusion of image and CHPL that can never delaminate, separate, crack or peel. Graphics are impervious to moisture, and are extremely resistant to UV rays, scratching, impact, and graffiti. They're so durable we guarantee them for 10 full years.

\* Single Sided

#### **CALL FOR PRICING**





## **TOURNAMENT TEE MARKERS**

Large double-sided monument style tee markers are available in cast aluminum. Markers are mounted with two stainless steel spikes.

SIZE	PRODUCT ID	
12" X 6.5"	TM-TOURN	

LSC-TTM SETUP CHARGES WAIVED 20+ MARKERS PURCHASED



## **MULTI-COLOR FINISH OPTION**

Identify your tee box with color! We can incorporate additional colors into your marker design. See page 51 for standard color options or specify your Pantone color and we can match it. Charge will apply for each unique color added to your markers design, call us for pricing and details on markers using more than 3 colors.

MKR-COL (SEE PAGE 55 FOR OPTIONS)

## **CUSTOM TEE MARKERS**







#### LASER CUT TEE MARKERS

You can now have your club logo laser cut! Created for durability, these 11 gauge stainless steel tee markers will make a lasting impression on your course. Call us for pricing and details.

## WEDGE STYLE TEE MARKER

Add your logo to these classic markers and refine the appearance of every tee box. Mounted with single stainless steel spike provided.

#### Measurements: 6" diameter, 3.5" height at peak

SIZE	BRONZE	ALUMINUM		
6"	WEDGE-BRONZE	WEDGE-ALUMINUM		
LSC-WEDGE				

## **3-PIECE DIMENSIONAL TEE MARKER**

These markers allow courses to achieve the upscale look they desire. Each part is cast in three separate pieces that are finished individually. The deep beveled cast ring around the outside adds dimension while enhancing the look of the custom logo medallion attached to both sides. Multi-color designs allow for easy tee box identification and a prestigious look that no other marker can match.

SHAPE	BRONZE	ALUMINUM		
ROUND	3PC-RD-BZ	3PC-RD-AL		
OVAL	3PC-OV-BZ	3PC-OV-AL		
LSC-3PC				

SETUP CHARGES WAIVED 20+ MARKERS PURCHASED

\* Single Sided



#### **CUSTOM TEE MARKERS**

Call with your ideas, we can help make them reality. One-time pattern setup charge may apply based on quantity. We can work with logos or special symbols to help create a concept tee marker unique to your establishment.

\* Single Sided



# **GALLERY**





**DIRECTIONAL SIGN, ALUMINUM** Shown in Black / Rolled Gold Raised Areas SEE PAGES 10-13



Shown in Blue, White, Blue SEE PAGES 32-34


CUSTOM FAIRWAY MARKER, ALUMINUM Shown in American Blue / Rolled White Raised Areas

SEE PAGES 22-23



ALUMINUM DIRECTIONAL SIGN Shown in Black / Polished Raised Areas

SEE PAGES 10-13









MULTI-FINISH TEE MARKER, BRONZE Shown in Deep Green / Antique Bronze with Polished Raised Areas SEE PAGES 26-29

www.majormarkers.com



CUSTOM CAST ALUMINUM SPIKE MARKER Shown in Black / Polished Raised Areas SEE PAGE 27



LOLLYPOP TEE MARKER, BRONZE Shown in Crimson Red / Polished Raised Areas SEE PAGE 27



BRONZE Shown in Black / Polished Raised Areas with Ball Washer Setup SEE PAGES 4-9







CAST PLAQUE, BRONZE Shown in Antique Bronze / Polished Raised Areas SEE PAGES 38-41







# TEE SIGN, CLASSIC SERIES, ALUMINUM

Shown in Black / Polished Raised Areas Custom Tee Box Identification Flags

SEE PAGES 4-8

1-800-705-1446



## **STABILITY & DISTINCTION**

Custom engraved plastic signs are an appealing yet economical way to mark your course. Choose from our standard shapes and sizes shown, or send us your idea, the possibilities are endless. Several options are available for adding logos and other visual elements. Call us with your ideas and make them reality today!

## **BORDER STYLES**



## **SHAPES & COLORS**


For custom shapes or layouts, please provide us with a hand sketch. We can create full color renderings for your approval once provided with required information.



# **ENGRAVED TEE SIGN PACKAGES - INCLUDES 18 SIGNS**

## SIGNATURE

SIZE	PRODUCT ID					
15" X 19"	PKG-PLS-1519-SS					
18" X 24"	PKG-PLS-1824-SS					
24" X 30"	PKG-PLS-2430-SS					



#### IMPERIAL

SIZE	PRODUCT ID					
15" X 19"	PKG-PLS-1519-IS					
18" X 24"	PKG-PLS-1824-IS					
24" X 30"	PKG-PLS-2430-IS					

# **TAILOR MADE TEE SIGN OPTIONS - DESIGN YOUR OWN**

SIZE	PRODUCT ID - DESCRIPTION
12" X 18"	HDPE-1218500" THICKNESS ENGRAVED PLASTIC
14" X 20"	HDPE-1420500" THICKNESS ENGRAVED PLASTIC
16" X 22"	HDPE-1622500" THICKNESS ENGRAVED PLASTIC
18" X 24"	HDPE-1824500" THICKNESS ENGRAVED PLASTIC
20" X 26"	HDPE-2026500" THICKNESS ENGRAVED PLASTIC
22" X 28"	HDPE-2228500" THICKNESS ENGRAVED PLASTIC
24" X 30"	HDPE-2430500" THICKNESS ENGRAVED PLASTIC
30" X 40"	HDPE-3040750" THICKNESS ENGRAVED PLASTIC
32" X 42"	HDPE-3242750" THICKNESS ENGRAVED PLASTIC
34" X 46"	HDPE-3446750" THICKNESS ENGRAVED PLASTIC
36" X 48"	HDPE-3648750" THICKNESS ENGRAVED PLASTIC
40" X 48"	HDPE-4048750" THICKNESS ENGRAVED PLASTIC



## **ENGRAVED LOGOS**

Your logo can be precision cut directly into the sign board.

PLS-ENG



## **INSET LEXAN LOGO**

UV stable color graphics are reverse printed on a protective shield and embedded into the sign.

**PLS-INSET** 



## **RESIN COLOR FILL**

Add color to your plastic signs with our unique resin process.

#### PLS-RESIN



## **CUSTOM HOLE MAP**

Hole maps are added to sign with engraved or inset options depending on the level of detail.

PLS-MAP



## PACE OF PLAY SIGN - TODAY'S COURSE RULES - CLOCK

Available in the color options shown on page 32. Signs include 12" weatherproof clock mounted to sign face, which is accessible from the back of sign. Advise mounting when ordering.

14" X 24"	14" X 24"	14" X 24"	24" X 36"	
PLS-S1200-A	PLS-S1200-B	PLS-S14006P	PLS-S1400	



## **STOP SIGNS**

Engraved 1/2" thick HDPE stop sign, includes stainless steel mounting screws.

SIZE	PRODUCT ID					
12"	PLS-FF-12					
18"	PLS-FF-18					
24"	PLS-FF-24					
30"	PLS-FF-30					

## **COURSE AND FAIRWAY SIGNS**

15" x 9" engraved laminated plastic Fairway Signs. For custom messages refer to the setup charge shown below. Comes standard with spike mounting, other mounting options available upon request.

#### LSC-CAF

Green / White / Green - Engraved

PRODUCT ID PLS-LG-GREEN PLS-LG-GREEN-DS



#### STANDARD MESSAGES

001	BAG DROP	019	HOLE 10	037	NO METAL SPIKES
002	HAG DROP	020	HOLE 10	038	PARK GOLF CARTS HERE
003	BAG DROP 📫	021	HOLE 10	039	PLEASE KEEP OFF
004	BAG DROP	022	IRONS ONLY	040	PLEASE RAKE TRAP
005	CART PATH ONLY THIS HOLE	023	KEEP CARTS 30 FEET FROM GREEN	041	PRIVATE PROPERTY KEEP OUT
006	CARTS	024	KEEP CARTS OFF APRONS	042	PUTTING GREEN CLOSED
007	CARTS	025	KEEP CARTS ON PATH	043	RANGE CLOSED
800	CARTS	026	KEEP CARTS OUT OF NATIVE GRASS	044	REPAIR BALL MARKS ON GREEN
009	CHEMICALS APPLIED TODAY	027	KEEP PACE OF PLAY	045	REPLACE DIVOTS
010	CLOSED	028	LESSONS ONLY	046	RESERVED PARKING
011	DROP AREA	029	MATS ONLY	047	RESTROOM
012	<b>EXIT</b>	030	NATURAL AREA	048	SCATTER
013	EXIT 🗪	031	MEXT TEE	049	SLOW
014	EXIT 🕇	032	NEXT TEE	050	SUMMER RULES
015	GROUND UNDER REPAIR	033	NEXT TEE 👚	051	USE 90 RULE
016	HOLE 🕇	034	NO CARTS	052	VALET PARKING
017	HOLE 1	035	NO CARTS BEYOND THIS POINT	053	WET AREA
018	HOLE 1	036	NO CHIPPING	054	WINTER RULES

## **EASEL SIGNS**



"Today's Yardage" & "Golf Time" easels are made from 1/2" recycled plastic. Flags are filled with our special resin and your choice of color. Each easel is mounted with an aluminum hinge design for an easy to move and store design. See the standard layouts below or call us with your needs. We can customize any easel to meet your requirements.

## **16 X 24 EASEL WITH CLOCK**

## 16 X 24 TODAY'S YARDAGES

## 22 X 32 TODAY'S YARDAGES

SINGLE SIDED	PRODUCT ID	SINGLE SIDED	PRODUCT ID	SINGLE SIDED	PRODUCT ID			
GOLF TIME WITH 12" DIAMETER CLOCK	PC-GC300	3 FLAG	PC-ES351-3	4 FLAG	PC-ES350-4			
				5 FLAG	PC-ES350-5			
DOUBLE SIDED	PRODUCT ID	4 FLAG	PC-ES351-4	6 FLAG	PC-ES350-6			
GOLF TIME WITH 12" DIAMETER CLOCK	PC-GC301	DOUBLE SIDED PRODUCT ID		7 FLAG	PC-ES350-7			
		3 FLAG	PC-ES351-3D	DOUBLE SIDED	PRODUCT ID			
12		4 FLAG	PC-ES351-4D	4 FLAG	PC-ES350-4D			
$10^{11}$ $12^{1}$ $12^{1}$				5 FLAG	PC-ES350-5D			
-9 3-				6 FLAG	PC-ES350-6D			
7 6 5	10 - 2	CLOCKS		7 FLAG	PC-ES350-7D			
	9 3							
	765	PRODUCT ID						
			CLK-12					
			(	CLK-18				

CAN BE ADDED TO CAST METAL SIGNS FOR AN ADDITIONAL CHARGE.

# **COURSE INFORMATION SIGNS**



# **ENVIRONMENTAL SIGNS**

24" x 12" engraved laminate plastic signs available in two messages, see below.

ENVIRONMENTALLY PROTECTED AREA	ENVIRONMENTALLY PROTECTED AREA				
DO NOT ENTER	NO CARTS				
ENV-1	ENV-2				
SIZE	PRODUCT ID				
24" X 12"	PLS-ENV1				



# **CUSTOM DIRECTIONAL**

Create your own custom laminate plastic signage using options shown on page 32, 34. Minimum character requirements and font styles may apply.



# **CUSTOM TEE MARKERS**

We can create a custom plastic tee marker using a variety of manufacturing techniques and materials. Contact us with your ideas and we can develop conceptual artwork for your review.

### CALL FOR PRICING



# **CUSTOMIZE TO FIT YOUR NEEDS**

Let us help you customize your design whatever the application may be. Full color product renderings will be provided for your review and approval on all projects. Combine any of the materials or options you see in our catalogue to create unique signs for your golf course or facilities.



1-800-705-1446




# **RECOGNITION, DEDICATION, COMMEMORATION & IDENTIFICATION**

We can cast your custom plaque in any size or shape required, please call us with your needs. Our designers will work with you to ensure your commemorative, memorial, or dedication plaque ideas become a reality. Not sure whether to go with a cast aluminum or custom bronze plaque? Each material has distinct characteristics and advantages. Please call our customer service department for assistance in determining which material will work best for your particular application.

# **BACKGROUND TEXTURES**

Choose from three standard background textures shown to the right. Pebble is our standard background texture and will be used if not specified otherwise. Additional charges may apply for Leatherette and Smooth texture options.





# **BORDER STYLES**

- A. Single Line
- B. Double Line
- C. No Border
- D. \*Beveled
- E. \*Single Line Beveled
- \* Additional charges may apply

# **CAST PLAQUE LOGO & PORTRAIT OPTIONS**

# **CUSTOM LOGO PAINTING**

We can hand paint your logo for a small additional charge. Let us know the Pantone Colors you need to match and we will take care of the rest.

NOTE: Color matching charges may apply

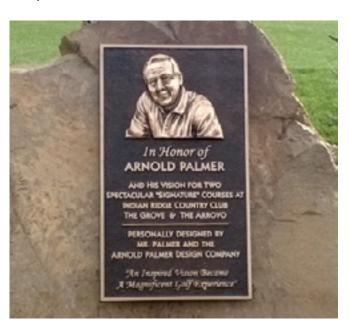
### **CALL FOR PRICING**



### **BAS-RELIEF**

Hand sculpted bust up to 7" height is cast separate and added to your plaque. Provides highlighted detail for rich dimensional tribute.





# **METAL PHOTO**


Yourimage applied to photo sensitive aluminum sheet. Available in both "silver-tone" & "goldtone" to match your plaque. Recommended for extremely detailed art or photographs. Suitable for exterior applications.

> PRODUCT ID METALPHOTO



1-800-705-1446

# **CUSTOM PLAQUE PRICING**



# **BRONZE PRICING**

	BING				•											
PQBZ	6"	7"	8"	9"	10"	11"	12"	13"	14"	15"	16"	17"	18"	19"	20"	21"
2"																
3"																
4"																
5"																
6"																
7"																
8"																
9"																
10"																
12"																
14"																
16"																
18"																
20"																
22"																
24"																
26"																
28"																
30"																
32"																
34"																
36"																

# ALUMINUM PRICING

PQAL	6"	7"	8"	9"	10"	11"	12"	13"	14"	15"	16"	17"	18"	19"	20"	21"
2"																
3"																
4"																
5"																
6"																
7"																
8"																
9"																
10"																
12"																
14"																
16"																
18"																
20"																
22"																
24"																
26"																
28"																
30"																
32"																
34"																
36"																

# HOW TO PRICE CUSTOM PLAQUES

Customers are not charged for custom sizes or shapes. For a size not shown, use the next largest plaque size from the list below. The same applies for custom shapes and circles as shown in the example to the right. Simply take the length and width of the plaque you require and round up to the next available standard size.



ITEM I.D. PQBZ-19X12

LESS THAN 50 SQUARE INCHES

51-499 SQUARE INCHES

ECONOMY SIZES

500-1296 SQUARE INCHES

PQB	Z 22"	23"	24"	25"	26"	27"	28"	29"	30"	31"	32"	33"	34"	35"	36"
2"															
3"															
4"															
5"															
6"															
7"															
8"															
9"															
10"															
12"															
14"															
16"															
18"															
20"															
22"															
24"															
26"															
28"															
30"															
32"															
34"															
36"															

PQAL	22"	23"	24"	25"	26"	27"	28"	29"	30"	31"	32"	33"	34"	35"	36"
2"															
3"															
4"															
5"															
6"															
7"															
8"															
9"															
10"															
12"															
14"															
16"															
18"															
20"															
22"															
24"															
26"															
28"															
30"															
32"															
34"															
36"															
		1	1												



V	PGA	Champions
X	1	968-1987
1968	Pallen Borrs	1978 Data Maharley
1969	Reymond Floyd	1979 - Devid Craham
1970	- Dave Stockton	1980 - Jack Nicklaus -
1971	Back Nicklass	1981 Larry Nethers
1972	Carry Player	1982 Reymond Floyd
1973	Jack Nickings	1983 - Hal Sutton -
1974	Les Trevino	1984 - Lee Treates
1975	Back Nicklaus	1985 Halter Green
1976	Dava Stockton	1986 - Bob Twoy

# **ADD-PLATE PLAQUES & NAMEPLATES**

Removable nameplates are a perfect way to add names and logos on new or existing plaques. Plaques can be designed to accommodate nameplates for future additions. Available in a variety of sizes, call us with your request and we can design a plaque to fit your needs.



# SPONSOR & STORY SIGNS


Have your tee signs tell a story, or even generate revenue! Displaying company logos or advertising below your tee sign is a great benefit for both courses and their sponsors. Recognition of important individuals or events within your organization can also be displayed for all patrons to see. Call us with your ideas and we can help your vision become a beautiful reality.

**CALL FOR PRICING** 

MTG-SPONSOR INCLUDES SET OF 2 BRACKET CLIPS SIGN PRICED SEPARATELY

# **MEMORIAL AND COMMEMORATIVE**

The game of golf is full of memorable moments and events. Cast bronze and aluminum plaques are the perfect way to mark a significant event in your organizations history.



# **DEDICATION PLAQUES**

Create a lasting tribute for your event, building, individual or historic event with long lasting cast metal plaques. We can assist you through the design process including help choosing the material, size and layout that best fits your needs. Incorporate custom graphics, special fonts, logos or other memorable designs at no additional charge.

See pages 40-41 for pricing.

# **ONE OF A KIND PLAQUES**

We are dedicated to making sure important events in the game of golf are preserved for years to come. Let us help you create a show piece that your organization is proud to display for years to come.

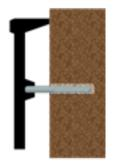






# **MOUNTING STYLES**

# **CONCEALED STUD**



Plaque has a flat back or a return so sign will lay flat against surface. Threaded studs provided to mount.

### **NO CHARGE**



### **SCREW MOUNTING**

**TOGGLE BOLT** 

Oval or Flat Head screws through the face of the sign into mounting surface. Screws painted to match sign background.


### **NO CHARGE**



### PANEL MOUNTING

Two holes drilled and tapped for 10-24 studs on back of part. Provided with stainless steel setscrews, nuts and washers used to fasten part from the backside of mounting panel. Advise thickness of panel so proper hardware can be sent.

### **NO CHARGE**



### **SPONSOR SIGN / HANGING**

Sponsors hang below existing sign using provided brackets and hardware. See page 42 for additional details on available mounting styles.

### **SEE PAGE 42**



Plaque is drilled through face and fastened with bolt/toggles. Decorative rosette options shown below.


**MTG-TRO** 



# **EXPANSION ANCHOR**

Machine screws and expansion sleeves work well with brick, stone, or masonry walls. Each metal expansion sleeve (lead anchor) has a threaded interior that accepts the provided machine screw. Rosette options shown below.

### **NO CHARGE**



\* Pricing shown is for set of 2 rosettes.



# **DIRECT MOUNT**

Sign is fastened through post and threads into bosses on back of sign with provided stainless steel hardware.

**NO CHARGE** 



### **DOUBLE POST**

Used to mount larger size signs, similar to "Direct Mount" style. Posts come pre-drilled to match sign and include all required hardware.

### **NO CHARGE**



# **SIDE MOUNT**

Aluminum "L-brackets" are secured to back of sign. Brackets are then secured to pre-drilled post using provided stainless steel hardware.

MTG-SM



### **PODIUM MOUNT**

Bosses are cast into the back of the plaque and match the angled mounting plate welded to post. Stainless steel mounting hardware provided. Specify post length when ordering, see page 47 for post options.

### MTG-PM

# HANGER ARM MOUNT

Aluminum arm is fastened to the back of sign and attached to post. Sign can mount off either side of post.

Double sided mounting is available, call for details.



# **POST WRAP BRACKETS**

Using extruded bracket sets, signs can wrap around existing 2.375", 3", 4" diameter posts. Includes a set of two brackets and all required hardware.

SIZE	PRODUCT ID
2.375"	Z-238
3"	Z-300
4"	Z-400

MTG-HA

# **CUSTOMIZE YOUR MOUNTING**





# **COLLAR HANGER ARM**

Our decorative wrap style hanger arm fits both 3" & 4" diameter posts. Available with a variety of options including dual mounted arms and hanging basket options. Collar is custom designed to compliment posts and bases, made of cast aluminum. Call us for more details and pricing.

> MTG-CL-3 MTG-CL-4 PKG-CL INCLUDES 18 UNITS



# WELDED YARD ARM

Welded yard arm posts are custom built for your sign order. Arms are welded directly to post before powder coating and drilled so that signs can easily be attached with minimal assembly. Price does not include post, see page 47 for options.

# MTG-YA1

PKG-YA1 INCLUDES 18 UNITS

# **ALUMINUM POWDER COATED POSTS**







SQUARE

SMOOTH

FLUTED

LENGTH	2" SQUARE	3" SQUARE	4" SQUARE	3" SMOOTH	4" SMOOTH	3" FLUTED	4" FLUTED
6'-0"	POST-SQ-22-06	POST-SQ-33-06	POST-SQ-44-06	POST-SM-0306	POST-SM-0406	POST-FL-0306	POST-FL-0406
7'-0"	POST-SQ-22-07	POST-SQ-33-07	POST-SQ-44-07	POST-SM-0307	POST-SM-0407	POST-FL-0307	POST-FL-0407
8'-0"	POST-SQ-22-08	POST-SQ-33-08	POST-SQ-44-08	POST-SM-0308	POST-SM-0408	POST-FL-0308	POST-FL-0408



# **DIRECT BURIAL POSTS**

Design for use with concrete installation. We recommend 18" to 24" of post burial depth. Size and depth of concrete varies according to local soil conditions. Concrete foundations should extend above ground level and be larger in diameter than the base to prevent damage and to ensure finish will be protected for years to come.



### **SURFACE MOUNT POSTS**

Designed to be used when pole is mounted above grade and fastened with anchors or "J-bolts" in concrete.

**CALL FOR PRICING** 





# COLONIAL

SIZE	PRODUCT ID	SPECS					
3"	BS-03B	HEIGHT: 31" FOOTPRINT: 12"					
4"	BS-04B	HEIGHT: 30.5" FOOTPRINT: 12"					
SPLIT BASE							



# HANOVER

SIZE	PRODUCT ID	SPECS
3"	BS-03E	HEIGHT: 17.5" FOOTPRINT: 8"
	SOLID BAS	E



# STREETSCAPE

	·						
SIZE	PRODUCT ID	SPECS					
3"	BS-03A	HEIGHT: 32" FOOTPRINT: 12"					
4"	BS-04A	HEIGHT: 32" Footprint: 12"					
SPLIT BASE							



# CORINTHIAN

SIZE	PRODUCT ID	SPECS						
3"	BS-03C	HEIGHT: 24" FOOTPRINT: 7.5"						
	SOLID OPTIONS							



# **MINI AMERICANA**

SIZE	PRODUCT ID	SPECS
3"	BS-03F	HEIGHT: 10" FOOTPRINT: 9"
4" BS-04F HEIGHT: 10" FOOTPRINT: 9"		
SOLID BASE		



LEGEND

SIZE	PRODUCT ID	SPECS
4"	BS-04H	HEIGHT: 18" FOOTPRINT: 13"
SOLID BASE		

# **CAST ALUMINUM POST CAPS**



# ACORN

SIZE	PRODUCT ID
3" DIAMETER	FN-0103
4" DIAMETER	FN-0104



# GLOBE

SIZE	PRODUCT ID
3" DIAMETER	FN-0203
4" DIAMETER	FN-0204

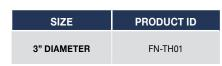


# **BALL CAP**

SIZE	PRODUCT ID
2" SQUARE	FN-1022
3" SQUARE	FN-1033
4" SQUARE	FN-1044



# **PINECONE**





# **HORSE HEAD**

SIZE	PRODUCT ID
3" DIAMETER	FN-TH02



**GOLF BALL** 

SIZE	PRODUCT ID
3" DIAMETER	FN-TH03



# **IMPERIAL**

SIZE	PRODUCT ID
3" SQUARE	FN-1233
4" SQUARE	FN-1244



# NEWEL

SIZE	PRODUCT ID
2" SQUARE	FN-1122
3" SQUARE	FN-1133
4" SQUARE	FN-1144



# **CORINTHIAN ROUND**

SIZE	PRODUCT ID
3" DIAMETER	FN-TH07
4" DIAMETER	FN-TH08

# **CORINTHIAN SQUARE**

SIZE	PRODUCT ID
3" SQUARE	FN-TH09
4" SQUARE	FN-TH10





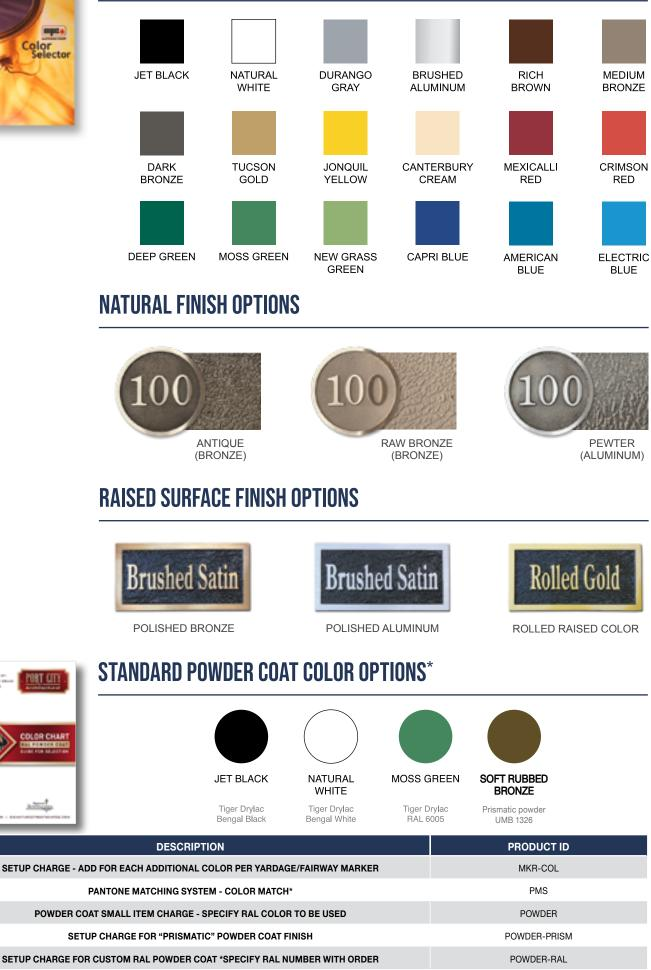


# **OUR FINISHES...WHY THEY ARE THE BEST**

We finish all of our products using the highest quality materials, equipment and processes in the industry. Unlike other companies, we do not keep our finishing techniques and materials a secret from the customer. We want our customers to know how products are being finished so they are comfortable in knowing they will receive the highest quality coatings available in the industry. Over the years we have perfected our process with help from Matthews Paint Company and PPG. Our signs and markers have undergone rigorous testing in scratch, solvent and salt spray testing facilities. We are confident you will not find a better coating system that allows for such a diverse selection of colors (Pantone Matching System) available in the sign and marker industry. We do it right, without cutting corners or using inferior coatings. Visit our website to learn all the details on how your signage is being finished, care and maintenance instructions and more.



# STANDARD BACKGROUND COLOR OPTIONS\*



\* More colors available upon request.

1-800-705-1446

# **BEFORE ORDERING OR REQUESTING A QUOTE...**

We're eager to provide you with a quote and begin production on your custom cast products, however there are a few basic pieces of information we need first that will allow us to provide you with the fastest service and avoid costly mistakes. If you have questions, please give us a call at 800-705-1446

# **PART NUMBER**

You can find the part number in the "Product I.D." section on the product page. For custom products that are not listed in the catalog, please provide us with as much applicable information from the categories below to help us prepare an accurate proposal.

# SIZE

Let us know the exact or approximate dimensions of the product. If you are unsure what size is best, let us know and we can help. We will also advise you, during the quoting process, if there is a less expensive or alternative layout that may be usable.

# **SETUP CHARGES**

Some products require a setup charge before certain quantities have been met. See the product page for details or call our customer service department for pricing.

# SHAPE

Standard shape options are shown on the product page. Custom shapes are available for an additional charge. Call our design team to discuss options and pricing.

# LOGO

If you would like a logo on your sign, please provide us with the artwork and we can determine if the format is acceptable for proofing and production. Logo files must be in one of the following formats: PDF, black and white JPG, Illustrator, or EPS. Logos sent in other formats which require design time may result in additional charges.

# SIGN INFORMATION

What information will appear on the sign? Signs can have any number of different characters including text, logos, directional arrows, special characters and more. By providing us with this information at the time of the quote, we can determine what type of sign is best suited for displaying your desired information, and thus quote an accurate price.

# **BACKGROUND COLOR**

Refer to "Background Color Options" on page 51 to choose from the standard colors available. You can also request a custom color match for a small additional charge. Please provide Pantone color number(s) for custom color requests at the time of your quote.

# **MATERIAL & RAISED FINISH**

Cast aluminum and bronze signs have a raised finish option, see page 51. All raised areas can be either polished or painted with any of our standard background colors.

# **MOUNTING STYLE**

Advise which mounting style you prefer, see "Mounting Styles" on page 44-45. Depending on the type of product being ordered, several mounting options are available. If a custom mounting application is required, call us for details. Additional costs may be associated with creating a custom mounting assembly.

# **SPECIAL INSTRUCTIONS**

If you have a special request for the way your sign is to be manufactured, finished, or shipped, please let us know. All special instructions need to be noted when requesting a quote.

# **OTHER HELPFUL THINGS TO INCLUDE:**

- · Drawings, artwork, hand drawn sketches, or photos of the product we are quoting
- · Physical samples of the product you are trying to match or duplicate
- Appropriate contact information and delivery instructions
- · Time sensitivity of the project
- · Microsoft Excel or Word documents with listed sign information/yardages and marker requirements

# GALLERY


# Connect with us on Instagram

# We want to see your finished project!

Tag your best glamour shot featuring your installed product and you could receive FREE SHIPPING on your next order!

# Use the hashtag below to enter and win:

# **#MajorMarkers**



<image><section-header>





# GALLERY



TEE SIGN, CLASSIC SERIES, BRONZE Shown in Black/ Polished Raised Areas SEE PAGES 4-8



CUSTOM 3D TEE MARKER Shown in Antique Rubbed Bronze SEE PAGES 26-29



CLASSIC BLADE TRIM 3" Fluted Post with Streetscapes Bases Gloss Black Powder Coat Finish SEE SIGNATURE STREETSCAPES CATALOG FOR OPTIONS







**CUSTOM SPIKE TEE MARKER, ALUMINUM** Shown in Black with Custom Finishing SEE PAGE 27





# **CUSTOM SHAPE TEE SIGN, IMPERIAL SERIES, BRONZE**

Shown in Antique / Polished Raised Areas SEE PAGES 4-8

Shown in Black / Polished Raised Areas Concealed Stud Mounting SEE PAGES 4-8



TEE SIGN, SIGNATURE SERIES, ALUMINUM Shown in Black / Polished Raised Areas SEE PAGES 4-8

PA

FRESTANCIA

3

R 4





Hong Kong | Singapore | Malaysia | Australia Email: info@centaur-asiapacific.com Website: www.centaur-asiapacific.com



